

# District Health Assessment for Multiple District 101 through July 2021

WITE WATIONIA				Clubs							Mem	bership				Member	Strength	1	Cancella	tion	Rep	orts	Finance	Le	eadership	<u> </u>
Status/ District Number Name of Months in Status *	Active Clubs	Clubs in Status Quo		% Status Quo Clubs n Financia Suspension		Cancelle Clubs	Net	Current Members In Active Clubs		Current Total Members Count	YTD Add	Net C YTD (inc Drop Activ	ludes ve and	YTD NetGrowth% (includes Active and Status Quo)	Months Ago		% of Clubs with less than 20 members	Cancelle Club	Due to	% of Clubs Cancelled for Non-Financia I	% No MMR in 3 Months	% No Officer Report in 12 months	% of Clubs with balance 90+ days	Number of Zone Chairs Recorded	Number of Region Chairs Recorded	District Officers Vacancies **
101 M	73	0	73	0%	0	0	0	1377	0	1377	0	9	-9	-0.65%	1,436	19	60%	0	0	0%	21%	5%	1%	10	0	
<b>101 N</b> T(23)	50	0	50	0%	0	0	0	1125	0	1125	0	3	-3	-0.27%	1,180	23	48%	0	0	0%	0%	0%	0%	4	<b>0</b> 2nd	d VDG,GLT
101 O	77	0	77	0%	0	0	0	1610	0	1610	10	12	-2	-0.12%	1,708	21	52%	0	0	0%	16%	4%	0%	10	0	
101 S	89	0	89	0%	0	1	-1	2279	0	2279	6	10	-4	-0.18%	2,426	26	25%	59	0	100%	1%	0%	0%	8	<b>0</b> 2nd	d VDG,GLT
101 V	81	0	81	0%	0	1	-1	1915	0	1915	4	13	-9	-0.47%	2,058	24	37%	51	0	100%	0%	1%	0%	0	0 2nd VD: ,GS	G,GLT,GMT
	370	0	370	0%	0	2	-2	8306	0	8306	20	47	-27	-0.32%	8,808	22	43%	55	0	100%	8%	2%	0%	32	0	



### District Health Assessment for Multiple District 102 through July 2021

WIERNATIONAL				Clubs							Memb	pership				Member	Strength		Cancella	tion	Rep	oorts	Finance	L(	eadership	
Status/ District Number Name of Months in Status *	Active Clubs	Clubs in Status Quo		% Status Quo Clubs n Financia suspensior	Clubs	Cancelled Clubs	Net	Members In Active		Current Total Members Count		NetG YTD (incl Drop Activ	udes e and	YTD letGrowth% (includes Active and Status Quo)	Months Ago		% of Clubs with less than 20 members	Cancelle Club	ed Lost Due to	% of Clubs Cancelled for Non-Financia I	% No MMR in 3 Months	% No Officer Report in 12 months	% of Clubs with balance 90+ days	Number of Zone Chairs Recorded		District Officers /acancies **
102 W	105	0	105	0%	0	0	0	3910	0	3910	12	17	-5	-0.13%	3,999	37	6%	0	0	0%	0%	0%	0%	12	3	
102 E	97 69		97 69	0% 0%	0	0	0			3382 2883	3	8		-0.15% -0.07%	3,458 2,952		3% 1%	0	0	0% 0%	0%	0% 3%	1% 0%	0	0 GLT	,GMT,GST
102 0	69	U	69	U 76	U	U	U	2003	U	2003	,	9	-2	-0.07%	2,952	42	170	"	U	0%	0%	3%	0%	•		G,GLT,GMT
	271	0	271	0%	0	0	0	10175	5 0	10175	22	34	-12	-0.12%	10,409	38	4%	0	0	0%	0%	1%	0%	20	6	



MERNATIONIA				Clubs							Memb	pership				Member	Strength		Cancellat	ion	Re	ports	Finance	Le	ader	ship
Statu District Numb Name of Mon in State	er Clubs ths		Clubs		Clubs	Cancelled Clubs	Net	Current Members In Active Clubs	Members	Current Total Members Count		YTD NetGrov YTD (include Drop Active a Status Q	vth NetG es (inc and Acti	cludes ive and	Member Count 12 Months Ago	Average Member Count Per Club	% of Clubs with less than 20 members	Cancelle Club	e Members ed Lost Due to Cancelled N	% of Clubs Cancelled for Non-Financia I	% No MMR in 3 Months	% No Officer Report in 12 months	% of Clubs with balance 90+ days	Number of Zone Chairs Recorded	0	
103 N	10	I 0	101	0%	0	0	0	2045	0	2045	10	12	-2 -0	.10%	2,129	20	50%	0	0	0%	0%	3%	0%	0	0	GST
103NIE	7	I 0	71	0%	0	0	0	1559	0	1559	8	11	-3 -0	.19%	1,613	22	38%	0	0	0%	0%	1%	1%	0	0	2nd VDG
103 E	11	I 0	111	0%	0	3	-3	2328	0	2328	19	19	0 0	.00%	2,461	21	39%	41	0	100%	0%	0%	1%	0	0	
103 C	7	0	71	0%	0	0	0	1524	0	1524	17	4	13 0	.86%	1,566	21	46%	0	0	0%	3%	3%	0%	0	0	
103CC	7	. 0	74	0%	0	1	-1	1369	0	1369	11	12	-1 -0	.07%	1,366	19	65%	64	0	100%	0%	3%	0%	0	0	2nd VDG
103CE	6	5 0	65	0%	0	0	0	1398	0	1398	8	10	-2 -0	.14%	1,456	22	32%	0	0	0%	0%	2%	0%	0	0	2nd VDG
103CS	8:	0	89	0%	0	1	-1	2105	0	2105	7	10	-3 -0	.14%	2,187	24	36%	56	0	100%	1%	1%	0%	17	0	
103CW	7	1 0	74	0%	0	0	0	1436	0	1436	14	9	5 0	.35%	1,485	19	55%	0	0	0%	0%	0%	4%	0	0	
103SE	7	0	70	0%	0	1	-1	1382	0	1382	7	20 -	-13 -0	.93%	1,373	20	57%	44	0	100%	0%	0%	3%	0	0	
103 S	11:	3 0	113	0%	0	0	0	2207	0	2207	7	24 -	-17 -0	.76%	2,328	20	53%	0	0	0%	3%	3%	0%	0	0	2nd VDG
103SW	8:	0	89	0%	0	2	-2	1611	0	1611	5	6	-1 -0	.06%	1,678	18	62%	18	0	100%	7%	4%	0%	0	0	
103 W	79	0	79	0%	0	0	0	1640	0	1640	12	18	-6 -0	.36%	1,664	21	44%	0	0	0%	0%	3%	0%	0	0	2nd VDG
103IE T(2	24) 5	0	50	0%	0	0	0	898	0	898	6	5	1 0	0.11%	888	18	58%	0	0	0%	0%	8%	4%	0	0	2nd VDG
103IP T(2	24) 4	1 0	44	0%	0	1	-1	706	0	706	4	4	0 0	.00%	763	16	64%	26	0	100%	5%	5%	2%	0	0	2nd VDG
103IW	8	0	80	0%	0	1	-1	1432	0	1432	4	9	-5 -0	.35%	1,473	18	63%	30	0	100%	4%	1%	0%	0	0	2nd VDG
	1181	0	1181	0%	0	10	-10	23640	0	23640	139	173 -	-34 -0	.14%	24,430	20	50%	38	0	100%	1%	2%	1%	17	0	



### District Health Assessment for Multiple District 103 through July 2021

MERNATIONIS.				Clubs							Mem	bershi	р			Member	Strength		Cancella	tion	Rej	oorts	Finance	Le	eadersh	ip
Status/ District Number Name of Months in Status *	Active Clubs	Clubs in Status Quo		% Status Quo Clubs in Financia Suspensior	Clubs I	Cancelled Clubs	Net		Current Members In Status Quo Clubs	Current Total Members Count	YTD Add	YTD Drop A	(includes Active and	YTD NetGrowth% (includes Active and Status Quo)	Months Ago	Average Member Count Per Club	% of Clubs with less than 20 members	Cancelle Club	ed Lost Due to	% of Clubs Cancelled for Non-Financia I	% No MMR in 3 Months	% No Officer Report in 12 months	% of Clubs with balance 90+ days	Number of Zone Chairs Recorded	Numbe of Region Chairs Record	Officers Nacancies **
104 A	63	3	66	100%	0	0	0	1348	41	1389	0	52	-52	-3.61%	1,467	21	44%	0	0	0%	42%	73%	5%	0	0 2	nd VDG
104 B	68	0	68	0%	0	0	0	1738	0	1738	4	50	-46	-2.58%	1,799	26	28%	0	0	0%	46%	62%	3%	11	0	
104 C	71	0	71	0%	0	0	0	1622	2 0	1622	1	50	-49	-2.93%	1,735	23	37%	0	0	0%	45%	61%	1%	12	0	
104 D	85	0	85	5 0%	0	2	-2	1879	0	1879	6	22	-16	-0.84%	2,024	22	44%	36	2	100%	72%	2%	4%	7	0	
104 E	82	0	82	2 0%	0	0	0	2077	0	2077	2	61	-59	-2.76%	2,223	25	26%	0	0	0%	43%	54%	2%	0	١,	nd 'DG,GLT,GMT GST
	369	3	372	100%	0	2	-2	8664	4 41	8705	13	235	-222	-2.49%	9,248	24	35%	36	2	100%	50%	48%	3%	30	0	



# District Health Assessment for Multiple District 105 through July 2021

TATERI	ATIONAL				Clubs				_			Meml	pership				Member	Strength		Cancella	tion	Rep	oorts	Finance	Le	eadership
	Status/ t Number of Months in Status *	Active Clubs	Clubs in Status Quo		% Status Quo Clubs in Financial Suspensior	Clubs	Cancelled Clubs	Net	Current Members In Active Clubs		Current Total Members Count		YTD (inclue Drop Active	owth N des and	YTD letGrowth% (includes Active and Status Quo)	Member Count 12 Months Ago	Average Member Count Per Club	% of Clubs with less than 20 members	Cancelle Club	ed Lost Due to	% of Clubs Cancelled for Non-Financia I	% No MMR in 3 Months	% No Officer Report in 12 months	% of Clubs with balance 90+ days	Number of Zone Chairs Recorded	Number District of Officers Region Vacancies Chairs ** Recorded
105 A	T(9)	60	1	61	100%	0	0	0	1170	0	1170	29	17	12	1.04%	1,215	20	62%	0	0	0%	0%	2%	7%	11	0
105CE		93	0	93	3 0%	0	0	0	1620	0	1620	8	15	-7	-0.43%	1,704	17	63%	0	0	0%	5%	2%	0%	17	6
105CN		93	0	93	8 0%	0	2	-2	1301	0	1301	3	9	-6	-0.46%	1,401	14	75%	51	0	100%	18%	0%	0%	12	4 2nd VDG
105CW	•	93	0	93	3 0%	0	0	0	1621	0	1621	9	24	-15	-0.92%	1,639	17	67%	0	0	0%	11%	1%	0%	16	0
105 N	T(10)	73	0	73	3 0%	0	2	-2	1133	0	1133	6	14	-8	-0.70%	1,231	16	74%	31	0	100%	21%	0%	0%	10	0 2nd VDG
105SC	T(24)	56	0	56	6 0%	0	0	0	1145	0	1145	3	12	-9	-0.78%	1,152	20	55%	0	0	0%	5%	2%	0%	9	0 2nd VDG
105SE	T(8)	60	0	60	0%	0	1	-1	1173	0	1173	5	6	-1	-0.09%	1,270	20	58%	28	0	100%	12%	2%	2%	10	4
105SW	T(24)	59	0	59	0%	0	0	0	1072	0	1072	13	15	-2	-0.19%	1,158	18	59%	0	0	0%	0%	0%	0%	10	0
		587	1	588	3 100%	0	5	-5	10235	0	10235	76	112	-36	-0.35%	10,770	17	65%	38	0	100%	10%	1%	1%	95	14



# District Health Assessment for Multiple District 106 through July 2021

WIERHATION NO.				Clubs							Memb	ership				Member	Strength		Cancella	tion	Re	ports	Finance	L(	eadership	
Status/ District Number Name of Months in Status *	Active Clubs	Clubs in Status Quo		% Status Quo Clubs in Financia Suspensior	Clubs	Cancelle Clubs	Net	Current Members N In Active II Clubs		Current Total Members Count	YTD Add	YTD (inclu Drop Active	rowth N udes e and	YTD NetGrowth% (includes Active and Status Quo)	Months Ago	Member	% of Clubs with less than 20 members	Averag Cancelle Club Age	ed Lost Due to	% of Clubs Cancelled for Non-Financia I	% No MMR in 3 Months	% No Officer Report in 12 months	% of Clubs with balance 90+ days	Number of Zone Chairs Recorded	Number District of Officers Region Vacancies Chairs ** Recorded	
106 A	89	0	89	0%	0	1	-1	1343	0	1343	3	7	-4	-0.30%	1,426	15	78%	42	0	100%	72%	100%	0%	10	0	
106 B	115	0	115	0%	0	0	0	2423	0	2423	3	7	-4	-0.16%	2,561	21	46%	0	0	0%	57%	100%	0%	0	0 2nd VDG	
106 C	74	0	74	0%	0	0	0	1345	0	1345	0	7	-7	-0.52%	1,441	18	58%	0	0	0%	66%	100%	0%	0	0	
	278	0	278	0%	0	1	-1	5111	0	5111	6	21	-15	-0.29%	5,428	18	59%	42	0	100%	64%	100%	0%	10	0	



# District Health Assessment for Multiple District 107 through July 2021

AVIERNI	TIONAL	_			Clubs							Mem	bership				Member	Strength		Cancella	tion	Rej	oorts	Finance	Le	adership
Name	Status/ Number of Months in Status *	Active Clubs	Clubs in Status Quo	Clubs	% Status Quo Clubs n Financial uspension	Clubs	Clubs	Net	Current Members In Active Clubs	Members	Current Total Members Count	YTD Add	Ne YTD (ir Drop Ac	ncludes tive and	YTD NetGrowth% (includes Active and Status Quo)	Member Count 12 Months Ago	Average Member Count Per Club	% of Clubs with less than 20 members		ed Lost Due to	% of Clubs Cancelled for Non-Financia I	% No MMR in 3 Months	% No Officer Report in 12 months	% of Clubs with balance 90+ days	Number of Zone Chairs Recorded	Number District of Officers Region Vacancies Chairs ** Recorded
107 A		83	0	83	0%	0	0	0	2084	0	2084	3	6	-3	-0.14%	2,169	25	31%	0	0	0%	8%	1%	0%	16	5
107 B	T(24)	42	1	43	100%	0	0	0	878	11	889	0	0	0	0.00%	898	21	44%	0	0	0%	0%	0%	5%	7	3
107 C		80	0	80	0%	0	0	0	2063	0	2063	1	5	-4	-0.19%	2,075	26	24%	0	0	0%	18%	0%	0%	15	0
107 D		59	0	59	0%	0	1	-1	1434	0	1434	0	5	-5	-0.35%	1,468	24	32%	56	0	100%	14%	0%	0%	8	0
107 E		69	0	69	0%	0	2	-2	1566	0	1566	0	5	-5	-0.32%	1,657	23	39%	30	0	100%	14%	0%	0%	11	0
107 F		61	0	61	0%	0	0	0	1434	0	1434	1	2	-1	-0.07%	1,480	24	33%	0	0	0%	0%	0%	0%	9	4
107 G	T(15)	55	0	55	0%	0	0	0	1144	0	1144	0	2	-2	-0.17%	1,183	21	47%	0	0	0%	2%	2%	0%	10	0 2nd VDG
107 H	T(24)	46	0	46	0%	0	0	0	1076	0	1076	0	4	-4	-0.37%	1,118	23	33%	0	0	0%	7%	0%	0%	9	0
107 I	T(24)	50	0	50	0%	0	0	0	1023	0	1023	2	6	-4	-0.39%	1,059	20	48%	0	0	0%	8%	0%	0%	7	3 2nd VDG
107 K	T(15)	46	0	46	0%	0	0	0	1086	0	1086	1	3	-2	-0.18%	1,126	24	24%	0	0	0%	0%	0%	2%	8	0
107 L	T(24)	38	0	38	0%	0	1	-1	929	0	929	0	2	-2	-0.21%	983	24	29%	58	0	100%	8%	0%	0%	9	0
107 M		64	0	64	0%	0	0	0	1540	0	1540	2	3	-1	-0.06%	1,584	24	34%	0	0	0%	8%	0%	0%	11	4
107 N		73	0	73	0%	0	1	-1	1598	0	1598	2	1	1	0.06%	1,669	22	48%	59	0	100%	5%	0%	1%	13	1
107 O	T(24)	53	1	54	100%	0	0	0	1045	2	1047	1	0	1	0.10%	1,087	20	48%	0	0	0%	9%	6%	2%	8	0
		819	2	821	100%	0	5	-5	18900	13	18913	13	44	-31	-0.16%	19,556	23	37%	47	0	100%	8%	1%	1%	141	20

# District Health Assessment for Multiple District 107 through July 2021

TENNATION NO.			(	Clubs							Mem	bership				Member	Strength		Cancella	tion	Rep	oorts	Finance	Le	eadership
Status/ District Number Name of Months in Status *	Active Clubs	Clubs in Status Quo	Clubs		Clubs	Cancelled Clubs		Current Members In Active Clubs	Members	Current Total Members Count		Net YTD (in Drop Act	cludes tive and	YTD NetGrowth% (includes Active and Status Quo)	Member Count 12 Months Ago	Average Member Count Per Club	% of Clubs with less than 20 members	Cancelle Club	d Lost Due to	% of Clubs Cancelled for Non-Financia I	% No MMR in 3 Months	% No Officer Report in 12 months	% of Clubs with balance 90+ days	Number of Zone Chairs Recorded	Number District of Officers Region Vacancies Chairs ** Recorded
108IA1	72	0	72	0%	0	0	0	1991	0	1991	10	14	-4	-0.20%	2,076	28	35%	0	0	0%	6%	0%	0%	11	3 GLT,GMT,GST
108IA2	65	0	65	0%	0	1	-1	1707	0	1707	25	12	13	0.77%	1,743	26	31%	39	0	100%	11%	3%	0%	11	5
108IA3	61	0	61	0%	0	0	0	1921	0	1921	12	8	4	0.21%	1,942	31	15%	0	0	0%	10%	2%	0%	11	0
108IB1	91	0	91	0%	0	0	0	2533	0	2533	10	16	-6	-0.24%	2,521	28	21%	0	0	0%	22%	7%	2%	11	5
108IB2	57	0	57	0%	0	0	0	1435	0	1435	12	12	0	0.00%	1,477	25	37%	0	0	0%	11%	0%	0%	10	5
108IB3	71	0	71	0%	0	0	0	1785	0	1785	4	17	-13	-0.72%	1,860	25	37%	0	0	0%	18%	0%	1%	13	0
108IB4 T(24)	47	0	47	0%	0	1	-1	1090	0	1090	2	15	-13	-1.18%	1,109	23	49%	36	0	100%	13%	2%	2%	9	0
108TA1	53	0	53	0%	0	0	0	1808	0	1808	9	10	-1	-0.06%	1,879	34	8%	0	0	0%	9%	0%	0%	8	0
108TA2	52	0	52	0%	0	0	0	1431	0	1431	8	3	5	0.35%	1,444	28	31%	0	0	0%	0%	0%	2%	9	3
108TA3	53	1	54	100%	0	0	0	1475	20	1495	14	15	-1	-0.07%	1,536	28	24%	0	0	0%	11%	0%	2%	10	5 1st VDG
108TB	84	0	84	0%	0	0	0	2375	0	2375	7	12	-5	-0.21%	2,426	28	23%	0	0	0%	19%	0%	0%	14	0
108 A	87	0	87	0%	0	0	0	3190	0	3190	26	23	3	0.09%	3,270	37	11%	0	0	0%	15%	1%	2%	0	0 GLT,GMT,GST
108AB	90	0	90	0%	0	0	0	2523	0	2523	28	23	5	0.20%	2,569	28	22%	0	0	0%	6%	4%	3%	20	0
108 L	133	0	133	0%	0	1	-1	3233	0	3233	13	13	0	0.00%	3,363	24	39%	17	0	100%	19%	5%	1%	26	9
108 LA	91	0	91	0%	0	0	0	3045	0	3045	7	17	-10	-0.33%	3,084	33	14%	0	0	0%	18%	0%	0%	0	0
108 YA	138	0	138	0%	0	0	0	3450	0	3450	28	21	7	0.20%	3,416	25	35%	0	0	0%	8%	1%	0%	28	11



# District Health Assessment for Multiple District 108 through July 2021

WIERNATIONAL P				Clubs							Memb	ership				Member	Strength		Cancellat	tion	Rej	oorts	Finance	Le	eadership	)
Status/ District Number Name of Months in Status *	Active Clubs	Clubs in Status Quo		% Status Quo Clubs in Financial Suspensior	Clubs		Net	Members I In Active			YTD Add	YTD (incl Drop Activ	rowth Nudes e and	YTD NetGrowth% (includes Active and Status Quo)	Count 12 Months Ago	Count	% of Clubs with less than 20 members	Cancelle Club	d Lost Due to	% of Clubs Cancelled for Non-Financia I	% No MMR in 3 Months	% No Officer Report in 12 months	% of Clubs with balance 90+ days	Number of Zone Chairs Recorded	of	Officers Vacancies **
108 YB	114	0	114	0%	0	0	0	3443	0	3443	21	31	-10	-0.29%	3,432	30	26%	0	0	0%	5%	0%	3%	28	10	
	1359	1	1360	100%	0	3	-3	38435	20	38455	236	262	-26	-0.07%	39,147	28	27%	31	0	100%	12%	2%	1%	219	56	



### District Health Assessment for Multiple District 109 through July 2021

<b>1</b>	TERNATIONAL				Clubs							Mem	bership	١			Member	Strength	1	Cancella	tion	Rep	ports	Finance	Le	adership	<u> </u>
	Status/ rict Number ne of Months in Status *	Active Clubs	Clubs in Status Quo		% Status Quo Clubs in Financia Suspensior	Clubs		Net		Members		YTD Add	YTD (i Drop Ac	ncludes ctive and	YTD NetGrowth% (includes Active and Status Quo)	Months Ago	Member	% of Clubs with less than 20 members	Cancelle Club	d Lost Due to	% of Clubs Cancelled for Non-Financia I	% No MMR in 3 Months	% No Officer Report in 12 months	% of Clubs with balance 90+ days	Number of Zone Chairs Recorded	of	Officers Vacancies **
109	<b>A</b> T(24)	50	1	51	100%	0	0	0	1199	11	1210	2	0	2	0.17%	1,187	24	47%	0	0	0%	41%	12%	4%	0	0 2nd VD ,GS	G,GLT,GMT
109	<b>B</b> T(24)	31	0	31	0%	0	0	0	776	0	776	0	2	-2	-0.26%	815	25	29%	0	0	0%	19%	13%	0%	0	•	d VDG
		81	1	82	100%	0	0	0	1975	11	1986	2	2	0	0.00%	2,002	25	40%	0	0	0%	33%	12%	2%	0	0	



# District Health Assessment for Multiple District 110 through July 2021

MERNATIONAL				Clubs							Mem	bershi	ip			Member	Strength		Cancella	tion	Rep	oorts	Finance	Le	eaders	ship
Status/ District Number Name of Months in Status *	Active Clubs	Clubs in Status Quo		% Status Quo Clubs in Financia Suspensio	Clubs	Cancelled Clubs		Current Members In Active Clubs		Current Total Members Count	YTD Add	YTD Drop	(includes Active and	YTD NetGrowth% (includes Active and Status Quo	Months Ago	Average Member Count Per Club	% of Clubs with less than 20 members	Averag Cancelle Club Age	ed Lost Due to	% of Clubs Cancelled for Non-Financia I	% No MMR in 3 Months	% No Officer Report in 12 months	% of Clubs with balance 90+ days	Number of Zone Chairs Recorded	Num Regi Cha Reco	f Officers ion Vacancies irs **
110AN	64	0	64	0%	0	2	-2	1324	0	1324	0	1	-1	-0.08%	1,459	21	45%	51	0	100%	36%	0%	0%	8	0	GLT,GMT,GST
110AZ	75	0	75	0%	0	0	0	1958	0	1958	2	4	-2	-0.10%	1,966	26	20%	0	0	0%	32%	0%	0%	8	0	
110BN	74	0	74	0%	0	0	0	1775	0	1775	4	3	1	0.06%	1,749	24	27%	0	0	0%	43%	20%	0%	0	0	2nd VDG,GLT,GMT ,GST
110BZ	71	0	71	0%	0	0	0	1848	0	1848	2	7	-5	-0.27%	1,882	26	17%	0	0	0%	27%	0%	0%	0	0	2nd VDG,GLT,GMT ,GST
110CO	81	0	81	0%	0	0	0	1876	0	1876	0	4	-4	-0.21%	1,958	23	36%	0	0	0%	36%	0%	0%	0	0	2nd VDG,GLT,GMT ,GST
110CW	72	0	72	0%	0	1	-1	1745	0	1745	2	7	-5	-0.29%	1,817	24	18%	58	0	100%	28%	17%	0%	0	0	1st VDG,2nd VDG,GMT,GST
	437	0	437	0%	0	3	-3	10526	6 0	10526	10	26	-16	-0.15%	10,831	24	27%	53	0	100%	34%	6%	0%	16	0	

# District Health Assessment for Multiple District 111 through July 2021

THE TOTAL PROPERTY OF THE PARTY				Clubs							Mem	bership	)			Member	Strength		Cancella	ition	Rep	oorts	Finance	Le	aders	ship
Status/ District Number Name of Months in Status *	Active Clubs	Clubs in Status Quo	Clubs		Clubs	Cancelled Clubs		Members	Current Members In Status Quo Clubs	Current Total Members Count		YTD (i Drop A	includes ctive and	YTD NetGrowth% (includes Active and Status Quo)	Member Count 12 Months Ago	Average Member Count Per Club	% of Clubs with less than 20 members	Cancelle Club	ed Lost Due to	% of Clubs Cancelled for Non-Financia I	% No MMR in 3 Months	% No Officer Report in 12 months	% of Clubs with balance 90+ days	Number of Zone Chairs Recorded	of	on Vacancies irs **
111BN	63	0	63	0%	0	0	0	2269	0	2269	6	8	-2	-0.09%	2,280	36	8%	0	0	0%	10%	0%	0%	0	0	2nd VDG,GMT,GST
111BO	43	0	43	0%	0	0	0	1667	0	1667	7	3	4	0.24%	1,678	39	2%	0	0	0%	16%	0%	0%	0	0	2nd VDG,GLT,GMT ,GST
111MN	133	0	133	0%	0	0	0	4216	0	4216	11	15	-4	-0.09%	4,258	32	8%	0	0	0%	14%	0%	2%	0	0	2nd VDG,GMT,GST
111MS	115	0	115	0%	0	0	0	4083	0	4083	9	21	-12	-0.29%	4,146	36	5%	0	0	0%	18%	0%	1%	0	0	GLT,GMT,GST
111NB	58	0	58	0%	0	0	0	1998	0	1998	9	3	6	0.30%	2,017	34	3%	0	0	0%	5%	0%	0%	0	0	2nd VDG,GLT,GMT ,GST
111NW	75	0	75	0%	0	0	0	2441	0	2441	7	10	-3	-0.12%	2,466	33	3%	0	0	0%	20%	0%	0%	0	0	2nd VDG,GLT,GMT ,GST
111 N	110	0	110	0%	0	0	0	3509	0	3509	7	11	-4	-0.11%	3,572	32	10%	0	0	0%	22%	0%	1%	0	0	2nd VDG,GLT,GMT ,GST
111RN	71	0	71	0%	0	0	0	2415	0	2415	1	10	-9	-0.37%	2,449	34	6%	0	0	0%	17%	0%	1%	0	0	GLT,GMT,GST
111RS	82	0	82	0%	0	0	0	2612	. 0	2612	3	17	-14	-0.53%	2,647	32	7%	0	0	0%	16%	0%	0%	0	0	GLT,GMT,GST
111WL	107	0	107	0%	0	1	-1	3761	0	3761	14	8	6	0.16%	3,735	35	4%	40	0	100%	21%	0%	1%	0	0	
111WR	90	0	90	0%	0	0	0	3255	0	3255	1	6	-5	-0.15%	3,272	36	3%	0	0	0%	16%	0%	0%	0	0	2nd VDG,GLT,GMT ,GST
111BS	110	0	110	0%	0	0	0	3631	0	3631	8	16	-8	-0.22%	3,720	33	8%	0	0	0%	12%	1%	0%	0	0	2nd VDG,GLT,GMT
111NH	93	0	93	0%	0	0	0	3043	0	3043	8	8	0	0.00%	3,026	33	6%	0	0	0%	12%	0%	0%	0	0	,GST 2nd VDG
111SW	43	0	43	0%	0	0	0	1556	0	1556	3	9	-6	-0.38%	1,583	36	2%	0	0	0%	12%	0%	0%	0	0	
111SM	95	0	95	0%	0	0	0	3458	0	3458	9	8	1	0.03%	3,498	36	4%	0	0	0%	15%	0%	2%	0	0	GLT,GST
111SN	58	0	58	0%	0	0	0	1958	0	1958	5	6	-1	-0.05%	1,946	34	3%	0	0	0%	7%	0%	0%	0	0	2nd VDG,GLT,GMT ,GST



# District Health Assessment for Multiple District 111 through July 2021

MIERMATIONIES				Clubs							Meml	bership	)			Member	Strength		Cancella	tion	Rej	oorts	Finance	Le	eaders	ship
Status/ District Number Name of Months in Status *	Active Clubs	Clubs in Status Quo		% Status Quo Clubs n Financia Suspensior	Clubs	Cancelled Clubs	Net	Members		Current Total Members Count	YTD Add	YTD (i Drop A	includes ctive and	YTD NetGrowth% (includes Active and Status Quo	Months Ago		% of Clubs with less than 20 members	Cancello Club	ed Lost Due to	% of Clubs Cancelled for Non-Financia I	% No MMR in 3 Months	% No Officer Report in 12 months	% of Clubs with balance 90+ days	Number of Zone Chairs Recorded	Num of Regi Chai Recor	f Officers ion Vacancies iirs **
111ON	87	0	87	0%	0	0	0	2169	0	2169	3	14	-11	-0.50%	2,192	25	16%	0	0	0%	17%	0%	0%	0	0	1st VDG,2nd VDG,GLT,GMT ,GST
111OS	76	0	76	0%	0	0	0	1796	0	1796	1	15	-14	-0.77%	1,836	24	33%	0	0	0%	33%	1%	0%	0	0	1st VDG,2nd VDG,GLT,GMT ,GST
111OM	70	0	70	0%	0	0	0	1879	0	1879	2	3	-1	-0.05%	1,884	27	16%	0	0	0%	27%	1%	1%	0	0	GLT,GMT,GST
	1579	0	1579	0%	0	1	-1	51716	0	51716	114	191	-77	-0.15%	52,205	33	8%	40	0	100%	17%	0%	1%	0	0	



# District Health Assessment for Multiple District 112 through July 2021

CATERNATIONAL T				Clubs							Meml	pership				Member	Strength		Cancella	tion	Rep	oorts	Finance	Le	adership	
Status/ District Number Name of Month in Status	s		i	% Status Quo Clubs In Financia Suspension	Clubs	Cancelled Clubs	Net	Members In Active Clubs				Net( YTD (inc Drop Acti	ludes ve and	YTD NetGrowth% (includes Active and Status Quo)	Months Ago	Average Member Count Per Club	% of Clubs with less than 20 members	Cancelle Club	d Lost Due to	% of Clubs Cancelled for Non-Financia I	% No MMR in 3 Months	% No Officer Report in 12 months	% of Clubs with balance 90+ days	Number of Zone Chairs Recorded	of	District Officers Vacancies **
112 A	56	0	56	0%	0	0	0	1965	0	1965	7	7	0	0.00%	2,001	35	9%	0	0	0%	0%	0%	0%	10	5	
112 B	66	0	66	0%	0	2	-2	1869	0	1869	2	5	-3	-0.16%	1,907	28	21%	37	0	100%	0%	0%	2%	11	4	
<b>112 C</b> T(24	56	0	56	0%	0	1	-1	1006	0	1006	5	4	1	0.10%	1,015	18	66%	38	0	100%	0%	0%	4%	8	0 GLT	GMT,GST
112 D	97	0	97	0%	0	1	-1	2256	0	2256	11	16	-5	-0.22%	2,338	23	37%	7	0	100%	0%	0%	0%	14	4	
	275	0	275	0%	0	4	-4	7096	0	7096	25	32	-7	-0.10%	7,261	26	33%	30	0	100%	0%	0%	1%	43	13	



### District Health Assessment for Multiple District 114 through July 2021

CHTERNATIONIS .				Clubs							Memb	ership				Member	Strength		Cancella	tion	Rej	ports	Finance	L	eadership
Status/ District Number Name of Months in Status *	Active Clubs	Clubs in Status Quo		% Status Quo Clubs n Financia Suspension	Clubs	Cancelled Clubs	Net	Members In Active		Current Total Members Count		Ne YTD (ir Drop Ac	ncludes tive and	YTD NetGrowth% (includes Active and Status Quo)	Months Ago		% of Clubs with less than 20 members	Cancelle Club	ed Lost Due to	% of Clubs Cancelled for Non-Financia I	% No MMR in 3 Months	% No Officer Report in 12 months	% of Clubs with balance 90+ days	Number of Zone Chairs Recorded	Number District of Officers Region Vacancies Chairs ** Recorded
114 W	89	0	89	0%	0	0	0	3027	0	3027	9	20	-11	-0.36%	3,074	34	10%	0	0	0%	0%	3%	0%	0	0 GLT,GMT,GST
114 O	78 95		78 95		0	0	0			2257 3323	6 8	12 17	-6 -9	-0.27% -0.27%	2,285 3,299	29 35	26% 2%	0	0	0% 0%	0% 1%	0% 4%	0% 0%	0	0 2nd VDG 0 GLT,GMT,GST
	262	0	262	0%	0	0	0	8607	, 0	8607	23	49	-26	-0.30%	8,658	33	12%	0	0	0%	0%	3%	0%	0	0



### District Health Assessment for Multiple District 115 through July 2021

WIERNI.	TIONAL	Clubs										Memb	ership				Member	Strength		Cancella	tion	Rep	oorts	Finance	Le	eadership	<u>,                                      </u>
Name	Status/ Number of Months in Status *	Active Clubs	Clubs in Status Quo		% Status Quo Clubs in Financia Suspensior	Clubs		Net	Current Members In Active Clubs	Members	Current Total Members Count		Net G YTD (inc Drop Activ	ludes ve and	YTD NetGrowth% (includes Active and Status Quo)	Months Ago	Member	% of Clubs with less than 20 members	Cancelle Club	d Lost Due to	% of Clubs Cancelled for Non-Financia I	% No MMR in 3 Months	% No Officer Report in 12 months	% of Clubs with balance 90+ days	Number of Zone Chairs Recorded	of	Officers Vacancies **
115CN	T(21)	36	0	36	0%	0	0	0	1197	0	1197	1	12	-11	-0.91%	1,201	33	22%	0	0	0%	25%	31%	3%	9	0	
115CS		56	1	57	100%	0	1	-1	1276	22	1298	23	9	14	1.09%	1,413	23	49%	7	0	100%	28%	23%	2%	15	7	
		92	1	93	100%	0	1	-1	2473	22	2495	24	21	3	0.12%	2,614	27	39%	7	0	100%	27%	26%	2%	24	7	



# District Health Assessment for Multiple District 116 through July 2021

AVTERN	ATIONAL	Clubs										Meml	bership				Member	Strength		Cancella	tion	Rep	oorts	Finance	Le	eadership	
	Status/ t Number of Months in Status *	Active Clubs	Clubs in Status Quo		% Status Quo Clubs in Financial Suspensior	Clubs I		Net	Current Members In Active Clubs	Members	Current Total Members Count	YTD Add	Ne YTD (ii Drop Ac	ncludes tive and	YTD NetGrowth% (includes Active and Status Quo)	Months Ago	Member	with less	Cancelle Club	d Lost Due to	% of Clubs Cancelled for Non-Financia I	% No MMR in 3 Months	% No Officer Report in 12 months	% of Clubs with balance 90+ days	Number of Zone Chairs Recorded	Number Distr of Offic Region Vacan Chairs ** Recorded	cers
116 A	T(24)	33	0	33	0%	0	0	0	730	0	730	13	2	11	1.53%	714	22	42%	0	0	0%	21%	9%	12%	10	0	
116 B	T(24)	34	1	35	100%	0	0	0	829	20	849	8	2	6	0.71%	844	24	43%	0	0	0%	9%	3%	6%	11	0 1st VDG, VDG	,2nd
		67	1	68	100%	0	0	0	1559	20	1579	21	4	17	1.09%	1,558	24	43%	0	0	0%	15%	6%	9%	21	0	_ <del>_</del>



# District Health Assessment for Multiple District 117 through July 2021

TATE	PWATIONAL	Clubs										Meml	pership				Member	Strength	1	Cancella	tion	Re	ports	Finance	Le	eadership	
	Status/ ct Number e of Months in Status *	Active Clubs	Clubs in Status Quo		% Status Quo Clubs in Financia Suspensior	Clubs I		Net	Current Members In Active Clubs	Members		YTD Add	Net G YTD (inc Drop Activ	ludes ve and	YTD NetGrowth% (includes Active and Status Quo)	Months Ago	Member	% of Clubs with less than 20 members	Cancelle Club Age	d Lost Due to	% of Clubs Cancelled for Non-Financia I	% No MMR in 3 Months	% No Officer Report in 12 months	% of Clubs with balance 90+ days	Number of Zone Chairs Recorded		Officers Vacancies **
117 A	T(24)	37	0	37	0%	1	0	1	814	0	814	52	6	46	5.99%	818	22	38%	0	0	0%	8%	11%	8%	10	5	
117 B	T(21)	54	0	54	0%	0	0	0	1203	0	1203	1	11	-10	-0.82%	1,185	22	50%	0	0	0%	11%	4%	2%	14	4	
		91	0	91	0%	1	0	1	2017	0	2017	53	17	36	1.82%	2,003	22	45%	0	0	0%	10%	7%	4%	24	9	



# District Health Assessment for Multiple District 118 through July 2021

MIERNATI	ONAL				Clubs							Memb	pershi	р			Member	Strength		Cancella	tion	Rep	orts	Finance	Le	adership	
Name of	Status/ Number of Months n Status *	Active Clubs	Clubs in Status Quo		% Status Quo Clubs n Financia suspensior	Clubs	Cancelled Clubs	Net	Current Members I In Active I Clubs		Current Total Members Count		YTD Drop A	(includes Active and	YTD NetGrowth% (includes Active and Status Quo)	Months Ago	Average Member Count Per Club	% of Clubs with less than 20 members	Cancelle Club	d Lost Due to	% of Clubs Cancelled for Non-Financia I	% No MMR in 3 Months	% No Officer Report in 12 months	% of Clubs with balance 90+ days	Number of Zone Chairs Recorded	of Of	strict ficers ancies
118 T	T(24)	30	0	30	0%	0	0	0	558	0	558	1	1	0	0.00%	528	19	67%	0	0	0%	7%	3%	0%	8	4	
118 U	T(24)	55	0	55	0%	0	1	-1	964	0	964	6	9	-3	-0.31%	1,053	18	65%	29	0	100%	4%	5%	0%	17	6	
118 R	T(24)	57	4	61	100%	0	2	-2	1083	52	1135	8	19	-11	-0.96%	1,197	19	57%	17	0	100%	15%	16%	23%	17		G,2nd LT,GMT
118 K	T(24)	24	3	27	67%	0	0	0	567	31	598	3	3	0	0.00%	629	24	44%	0	0	0%	15%	7%	11%	8	,GST 4	
118 E	T(24)	42	0	42	0%	0	0	0	802	0	802	2	28	-26	-3.14%	793	19	55%	0	0	0%	0%	0%	12%	10	0	
118 Y	T(3)	54	0	54	0%	0	1	-1	1228	0	1228	6	4	2	0.16%	1,249	23	41%	32	0	100%	0%	0%	7%	1	0 GLT,GI	MT,GST
		262	7	269	86%	0	4	-4	5202	83	5285	26	64	-38	-0.71%	5,449	20	55%	24	0	100%	6%	6%	10%	61	19	



# District Health Assessment for District 113 through July 2021

(M)	ERNATIONAL P			Clu	ıbs							Memb	ership			Member	Strength		Cancellat	tion	Rej	ports	Finance	Le	eadershi	р
	Status/ rict Number ne of Months in Status *	Active Clubs	Clubs in Status Quo	Clubs Cl in Fir			Clubs	Net I	Current Members I In Active I Clubs				YTD (include Drop Active a	YTD wth NetGrowth% es (includes nd Active and uo) Status Quo	Count 12 Months Ago		% of Clubs with less than 20 members	Cancelle Club	d Lost Due to	% of Clubs Cancelled for Non-Financia I	% No MMR in 3 Months	% No Officer Report in 12 months	% of Clubs with balance 90+ days	Number of Zone Chairs Recorded	Number of Region Chairs Recorded	Officers Vacancies
113	Р	23	1	24 10	0%	0	0	0	815	58	873	2	5	-3 -0.34%	897	35	13%	0	0	0%	25%	0%	4%	3	<b>0</b> 2n	nd VDG
		23	1	24 10	0%	0	0	0	815	58	873	2	5	-3 -0.34%	897	38	13%	0	0	0%	25%	0%	4%	3	0	

### District Health Assessment for District 119 through July 2021

ě	MTERNATIONAL	_				Clubs							Mem	bership			Membe	er Strength	1	Cancella	tion	Re	ports	Finance	Le	eadership	)
	strict Nu lame of M	mber	Active Clubs	Clubs in Status Quo			Clubs	Clubs	Net	Current Members I In Active Clubs	Members			YTD (inclu Drop Active	owth NetGrow	th% Count 1 es Months nd Ago		r Clubs with less	Cancell Club Age	ed Lost Due to	% of Clubs Cancelled for Non-Financia I	% No MMR in 3 Months	% No Officer Report in 12 months	% of Clubs with balance 90+ days	Number of Zone Chairs Recorded	of	District Officers Vacancies
11	9	T(24)	44	0	44	0%	0	0	0	921	0	921	5	8	-3 -0.32	% 859	9 21	48%	0	0	0%	20%	32%	2%	6	3 2nd	I VDG,GST
			44	0	44	0%	0	0	0	921	0	921	5	8	-3 -0.32	% 859	21	48%	0	0	0%	20%	32%	2%	6	3	

# District Health Assessment for District 120 through July 2021

TIN THE	ERNATIONAL	Clubs										Memb	pership			Membe	r Strength		Cancella	tion	Re	ports	Finance	Le	eadership	
	Status/ ict Number ne of Months in Status *	Active Clubs	Clubs in Status Quo		% Status Quo Clubs n Financial Suspensior	Clubs		Net	Current Members I In Active I Clubs	Members	Total	YTD Add	YTD (included) Drop Active	wth NetGrowt	n% Count 12 s Months id Ago		Clubs with less	Cancelle Club	ed Lost Due to	% of Clubs Cancelled for Non-Financia I	% No MMR in 3 Months	% No Officer Report in 12 months	% of Clubs with balance 90+ days	Number of Zone Chairs Recorded	Number Distri of Office Region Vacano Chairs ** Recorded	ers
120	T(24)	62	0	62	0%	0	0	0	1210	0	1210	0	6	-6 -0.49%	1,127	20	45%	0	0	0%	0%	0%	0%	10	4	
		62	0	62	0%	0	0	0	1210	0	1210	0	6	-6 -0.49%	1,127	20	45%	0	0	0%	0%	0%	0%	10	4	

# District Health Assessment for District 121 through July 2021

To the second	TERNATIONAL				Clubs							Memb	pership			Member	Strength		Cancella	tion	Rep	oorts	Finance	Le	adershi	p
	Status/ rict Number ne of Months in Status *	Active Clubs	Clubs in Status Quo		% Status Quo Clubs in Financial Suspension	Clubs		Net	Members In Active		Total	YTD Add	YTD (include Drop Active at		Count 12 Months Ago		with less	Cancelle Club	ed Lost Due to	% of Clubs Cancelled for Non-Financia I	% No MMR in 3 Months	% No Officer Report in 12 months	% of Clubs with balance 90+ days	Number of Zone Chairs Recorded	Number of Region Chairs Recorde	Officers Vacancies
121	T(24)	54	0	54	0%	0	0	0	979	0	979	0	6	-6 -0.61%	991	18	67%	0	0	0%	15%	13%	2%	0	<b>0</b> 2r	d VDG
		54	0	54	0%	0	0	0	979	0	979	0	6	-6 -0.61%	991	18	67%	0	0	0%	15%	13%	2%	0	0	



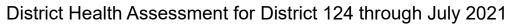
# District Health Assessment for District 122 through July 2021

The state of the s	TERNATIONAL				Clubs							Memb	pership			Member	Strength		Cancella	tion	Rej	ports	Finance	Le	eadershi	р
	Status/ rict Number ne of Months in Status *	Active Clubs	Clubs in Status Quo		% Status Quo Clubs in Financia Suspensior	Clubs	Cancelled Clubs	Net	Members In Active			YTD Add	YTD (include Drop Active a		6 Count 12 Months Ago	Count	% of Clubs with less than 20 members	Cancelle Club	ed Lost Due to	% of Clubs Cancelled for Non-Financia I	% No MMR in 3 Months	% No Officer Report in 12 months	% of Clubs with balance 90+ days	Number of Zone Chairs Recorded	Number of Region Chairs Recorde	Officers Vacancies **
122	Р	37	2	39	0%	0	0	0	677	29	706	2	1	1 0.14%	725	18	56%	0	0	0%	44%	26%	0%	14	2 2r	nd VDG
		37	2	39	0%	0	0	0	677	29	706	2	1	1 0.14%	725	19	56%	0	0	0%	44%	26%	0%	14	2	



### District Health Assessment for District 123 through July 2021

To the second	TRUATIONAL				Clubs							Memb	pership			Member	Strength		Cancella	tion	Rej	orts	Finance	Le	eadership	1
	Status/ rict Number ne of Months in Status *	Active Clubs	Clubs in Status Quo		% Status Quo Clubs in Financia Suspensior	Clubs I		Net		Members			YTD (includes Drop Active and	•	Count 12 Months Ago	Count	% of Clubs with less than 20 members	Cancelle Club	ed Lost Due to	% of Clubs Cancelled for Non-Financia I	% No MMR in 3 Months	% No Officer Report in 12 months	% of Clubs with balance 90+ days	Number of Zone Chairs Recorded		Officers Vacancies **
123	Р	18	0	18	0%	0	0	0	148	0	148	5	5	0.00%	160	8	100%	0	0	0%	39%	17%	0%	3	2 2nd	VDG
		18	0	18	0%	0	0	0	148	0	148	5	5	0.00%	160	8	100%	0	0	0%	39%	17%	0%	3	2	



WITERHATION IN			Cli	ubs							Mem	bership				Member	Strength		Cancella	tion	Re	ports	Finance	Le	eadership
Status/ District Number Name of Months in Status *	Clubs	Clubs in Status Quo	Clubs C in Fi		New Clubs	Clubs	Net	Current Members I In Active I Clubs	/lembers	Total	YTD Add	Net YTD (in Drop Act	cludes tive and	YTD NetGrowth% (includes Active and Status Quo)	Count 12 Months Ago		with less	Cancelle Club Age	ed Lost Due to	% of Clubs Cancelled for Non-Financia I	% No MMR in 3 Months	% No Officer Report in 12 months	% of Clubs with balance 90+ days	Number of Zone Chairs Recorded	Number District of Officers Region Vacancies Chairs ** Recorded
124	75	2	77 10	0%	0	0	0	1580	15	1595	25	5	20	1.27%	1,508	21	44%	0	0	0%	26%	4%	5%	16	8
	75	2	77 10	0%	0	0	0	1580	15	1595	25	5	20	1.27%	1,508	21	44%	0	0	0%	26%	4%	5%	16	8

# District Health Assessment for District 126 through July 2021

To the second	ERNATIONAL			Clubs							Memb	bership				Member	Strength		Cancella	tion	Rep	oorts	Finance	Le	eadership
	Status/ rict Number ne of Months in Status *	Active Clubs	Clubs in Status Quo	Total % Status Clubs Quo Clubs in Financia Suspensio	Clubs		Net	Current Members I In Active Clubs	Members	Total	YTD Add	Net( YTD (inc Drop Acti	ludes ve and	YTD NetGrowth% (includes Active and Status Quo)	Count 12 Months Ago		% of Clubs with less than 20 members	Cancelle Club	ed Lost Due to	% of Clubs Cancelled for Non-Financia I	% No MMR in 3 Months	% No Officer Report in 12 months	% of Clubs with balance 90+ days	Number of Zone Chairs Recorded	Number District of Officers Region Vacancies Chairs ** Recorded
126	T(24)	58	2	60 100%	0	0	0	1171	33	1204	1	30	-29	-2.35%	1,231	20	45%	0	0	0%	2%	0%	3%	17	4
		58	2	60 100%	0	0	0	1171	33	1204	1	30	-29	-2.35%	1,231	21	45%	0	0	0%	2%	0%	3%	17	4



MIERNATIONAL				Clubs							Mem	bership	)			Member	Strength		Cancella	tion	Rej	oorts	Finance	Le	eadership	_
Status District Numbe Name of Montl in Status	r Clubs		Clubs	% Status Quo Clubs n Financia uspensior	Clubs	Cancelled Clubs	Net	Current C Members M In Active In Clubs	lembers	Current Total Members Count	YTD Add	YTD ( Drop A	includes ctive and	YTD NetGrowth% (includes Active and Status Quo)	Months Ago		% of Clubs with less than 20 members	Cancelle Club	d Lost Due to	% of Clubs Cancelled for Non-Financia I	% No MMR in 3 Months	% No Officer Report in 12 months	% of Clubs with balance 90+ days	Number of Zone Chairs Recorded	Number Distriction of Officer Region Vacanci Chairs ** Recorded	rs
<b>128</b> P	25	0	25	0%	0	0	0	671	0	671	1	3	-2	-0.30%	694	27	28%	0	0	0%	36%	0%	0%	0	1 GLT,GMT,C	_ 3ST
	25	0	25	0%	0	0	0	671	0	671	1	3	-2	-0.30%	694	27	28%	0	0	0%	36%	0%	0%	0	1	

Printed On 8/6/2021 8:22:43AM MBR0085\_DistrictHealthAssessment.rpt



WIERNATIONAL TO THE PROPERTY OF THE PROPERTY O				Clubs							Mem	bership				Member	Strength		Cancella	tion	Re	ports	Finance	Le	eaders	hip
Status/ District Number Name of Months in Status *	Active Clubs	Clubs in Status Quo		% Status Quo Clubs in Financia Suspensior	Clubs		Net	Members N In Active I			YTD Add	YTD (i Drop A	ncludes ctive and	YTD NetGrowth% (includes Active and Status Quo)	Count 12 Months Ago		with less	Cancelle Club Age	ed Lost Due to	% of Clubs Cancelled for Non-Financia I	% No MMR in 3 Months	% No Officer Report in 12 months	% of Clubs with balance 90+ days	Number of Zone Chairs Recorded	Numb of Regio Chai Recore	Officers on Vacancies irs **
129	58	0	58	0%	0	0	0	1444	0	1444	1	2	-1	-0.07%	1,451	25	28%	0	0	0%	12%	0%	0%	10	2	2nd VDG
	58	0	58	0%	0	0	0	1444	0	1444	1	2	-1	-0.07%	1,451	25	28%	0	0	0%	12%	0%	0%	10	2	



### District Health Assessment for District 130 through July 2021

To the second	ERNATIONAL			(	Clubs							Memb	ership			Member	Strength		Cancella	tion	Rej	ports	Finance	Le	eadership	
	Status/ rict Number ne of Months in Status *	Active Clubs	Clubs in Status Quo	Clubs		Clubs	Cancelled Clubs	Net	Current Members In Active Clubs				YTD (include Drop Active a	YTD oth NetGrowth% es (includes nd Active and uo) Status Quo	6 Count 12 Months Ago		% of Clubs with less than 20 members	Cancelle Club	ed Lost Due to	% of Clubs Cancelled for Non-Financia I	% No MMR in 3 Months	% No Officer Report in 12 months	% of Clubs with balance 90+ days	Number of Zone Chairs Recorded	Number Distr of Office Region Vacand Chairs ** Recorded	ers icies
130	Р	29	1	30	100%	0	0	0	571	10	581	0	4	-4 -0.68%	559	20	50%	0	0	0%	0%	0%	3%	8	2	
		29	1	30	100%	0	0	0	571	10	581	0	4	-4 -0.68%	559	20	50%	0	0	0%	0%	0%	3%	8	2	



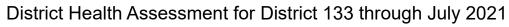
### District Health Assessment for District 131 through July 2021

•	WIERNATIONAL P				Clubs							Memb	ership				Member	Strength		Cancella	tion	Rej	ports	Finance	Le	eadershi	p
	Status/ strict Number ame of Months in Status *	Active Clubs	Clubs in Status Quo		% Status Quo Clubs in Financia Suspensior	Clubs I		Net	Current Members In Active Clubs	Members	Total		NetG YTD (incl Drop Activ	udes e and	YTD NetGrowth% (includes Active and Status Quo)	Count 12 Months Ago	Count	% of Clubs with less than 20 members	Cancelle Club	d Lost Due to	% of Clubs Cancelled for Non-Financia I	% No MMR in 3 Months	% No Officer Report in 12 months	% of Clubs with balance 90+ days	Number of Zone Chairs Recorded	Number of Region Chairs Recorde	Officers Vacancies **
13	1 P	35	0	35	0%	0	0	0	703	0	703	0	1	-1	-0.14%	666	20	51%	0	0	0%	43%	0%	0%	0	0 2r	nd VDG,GLT
		35	0	35	0%	0	0	0	703	0	703	0	1	-1	-0.14%	666	20	51%	0	0	0%	43%	0%	0%	0	0	



### District Health Assessment for District 132 through July 2021

•	MTERNATIONAL P				Clubs							Memb	ership			Memb	er Strength	1	Cancella	tion	Rep	oorts	Finance	Le	eadership	
	Status/ strict Number ame of Months in Status	3	Clubs in Status Quo	i	% Status Quo Clubs n Financial Suspension	Clubs	Clubs	Net	Members In Active				YTD (included Drop Active )	wth NetGrov les (includ	th% Count <sup>*</sup> es Month ind Ago	Coun	er Clubs with less	Cancelle Club Age	ed Lost Due to	% of Clubs Cancelled for Non-Financia I	% No MMR in 3 Months	% No Officer Report in 12 months	% of Clubs with balance 90+ days	Number of Zone Chairs Recorded	of	Officers Vacancies **
132	2 P	30	3	33	100%	0	0	0	474	26	500	5	3	2 0.40	% 59	6 16	82%	0	0	0%	27%	6%	9%	9	3	
		30	3	33	100%	0	0	0	474	26	500	5	3	2 0.40	% 59	6 17	82%	0	0	0%	27%	6%	9%	9	3	



WIERWATIONAL .			Clubs							Mem	bership				Member	Strength	_	Cancella	tion	Re	ports	Finance	Le	eadership
Status/ District Number Name of Months in Status *	Active Clubs	Clubs in Status Quo	Total % Status Clubs Quo Clubs in Financ Suspensi	Clubs		Net	Current Members M In Active II Clubs	Members	Total	YTD Add	Net@ YTD (inc Drop Activ	ludes ve and	YTD NetGrowth% (includes Active and Status Quo)	Count 12 Months Ago		with less	Cancelle Club Age	ed Lost Due to	% of Clubs Cancelled for Non-Financia I	% No MMR in 3 Months	% No Officer Report in 12 months	% of Clubs with balance 90+ days	Number of Zone Chairs Recorded	Number District of Officers Region Vacancies Chairs ** Recorded
133	99	1	100 100%	0	1	-1	2038	0	2038	3	5	-2	-0.10%	2,113	21	54%	19	0	100%	17%	0%	7%	11	0
	99	1	100 100%	0	) 1	-1	2038	0	2038	3	5	-2	-0.10%	2,113	21	54%	19	0	100%	17%	0%	7%	11	0



# District Health Assessment for District 134 through July 2021

To the second	TERNATIONAL				Clubs							Mem	bership				Member	Strength		Cancella	tion	Rep	oorts	Finance	Le	adership	<u> </u>
	Status/ rict Number ne of Months in Status *	Active Clubs	Clubs in Status Quo		% Status Quo Clubs in Financial Suspensior	Clubs		Net	Current Members In Active Clubs	Members		YTD Add	YTD (ir Drop Ac	cludes tive and	YTD NetGrowth% (includes Active and Status Quo)	Months Ago	Member	% of Clubs with less than 20 members	Cancelle Club	d Lost Due to	% of Clubs Cancelled for Non-Financia I	% No MMR in 3 Months	% No Officer Report in 12 months	% of Clubs with balance 90+ days	Number of Zone Chairs Recorded	Number of Region Chairs Recorded	Officers Vacancies **
134	Р	27	0	27	0%	0	0	0	615	0	615	0	0	0	0.00%	595	23	22%	0	0	0%	22%	26%	4%	0	0 GL	T,GMT,GST
		27	0	27	0%	0	0	0	615	0	615	0	0	0	0.00%	595	23	22%	0	0	0%	22%	26%	4%	0	0	



# District Health Assessment for Ident 5787 - MALTA - UND through July 2021

WIERNATIONAL P				Clubs							Memb	pership			Member	Strength		Cancella	tion	Rej	oorts	Finance	Le	eadership	<u>,                                      </u>
Status/ District Number Name of Months in Status *	Active Clubs	Clubs in Status Quo		% Status Quo Clubs in Financial Suspensior	Clubs	Cancelled Clubs	Net	Current Members In Active Clubs			YTD Add	YTD (includ Drop Active a	wth NetGrowth	6 Count 12 Months Ago		% of Clubs with less than 20 members	Cancelle Club	d Lost Due to	% of Clubs Cancelled for Non-Financia I	% No MMR in 3 Months	% No Officer Report in 12 months	% of Clubs with balance 90+ days	Number of Zone Chairs Recorded	of	Officers Vacancies **
Ident 5787 - MALTA	4	0	4	0%	0	0	0	121	0	121	2	5	-3 -2.42%	131	30	50%	0	0	0%	25%	25%	0%	0	0	
	4	0	4	0%	0	0	0	121	0	121	2	5	-3 -2.42%	131	30	50%	0	0	0%	25%	25%	0%	0	0	



### District Health Assessment for Ident 5811 - BOSNIA & HERZEGOVINA - UND through July 2021

CHIERNATIONIS!				Clubs							Memb	ership				Member	Strength		Cancellat	tion	Rep	orts	Finance	Le	eadership	
Status/ District Number Name of Months in Status *	Active Clubs	Clubs in Status Quo	i	% Status Quo Clubs in Financial Suspension	Clubs	Cancelled Clubs	Net	Current Members In Active Clubs				YTD (inclu Drop Active	owth No ides and A	YTD etGrowth% (includes Active and tatus Quo)	Count 12 Months Ago		% of Clubs with less than 20 members	Cancelle Club	d Lost Due to	% of Clubs Cancelled for Non-Financia I	% No MMR in 3 Months	% No Officer Report in 12 months	% of Clubs with balance 90+ days	Number of Zone Chairs Recorded	of	District Officers Vacancies **
Ident 5811 - BOSNIA & HERZEGOVINA	4	1	5	100%	0	0	0	71	10	81	0	0	0	0.00%	73	18	80%	0	0	0%	20%	20%	20%	0	0	
	4	1	5	100%	0	0	0	71	10	81	0	0	0	0.00%	73	20	80%	0	0	0%	20%	20%	20%	0	0	



# District Health Assessment for Ident 5815 - REPUBLIC OF MONTENEGRO - UND through July 2021

CHIERNATIONIS .				Clubs							Memb	ership				Member	Strength		Cancella	tion	Rep	orts	Finance	Le	eadership	1
Status/ District Number Name of Months in Status *	Active Clubs	Clubs in Status Quo	i	% Status Quo Clubs in Financial Suspension	Clubs	Cancelled Clubs	Net	Current Members In Active Clubs				Net YTD (in Drop Act	cludes tive and	YTD NetGrowth% (includes Active and Status Quo)	Count 12 Months Ago		% of Clubs with less than 20 members	Cancelle Club	d Lost Due to	% of Clubs Cancelled for Non-Financia I	% No MMR in 3 Months	% No Officer Report in 12 months	% of Clubs with balance 90+ days	Number of Zone Chairs Recorded	of	District Officers Vacancies **
Ident 5815 - REPUBLIC OF MONTENEGRO	1	1	2	100%	0	0	0	26	20	46	0	1	-1	-2.13%	48	26	0%	0	0	0%	0%	50%	50%	0	0	
	1	1	2	100%	0	0	0	26	20	46	0	1	-1	-2.13%	48	46	0%	0	0	0%	0%	50%	50%	0	0	



### District Health Assessment for Ident 5827 - REP OF GEORGIA - UND through July 2021

WIERNATIONAL P				Clubs							Memb	pership			Member	Strength	C	ancellat	ion	Rep	orts	Finance	Le	eadership	<u>,                                      </u>
Status/ District Number Name of Months in Status *	Active Clubs	Clubs in Status Quo		% Status Quo Clubs in Financial Suspensior	Clubs	Cancelled Clubs	Net	Current Members I In Active Clubs			YTD Add	YTD (includes Drop Active an	•	6 Count 12 Months Ago		% of Clubs with less than 20 members	Club	Lost Due to	% of Clubs Cancelled for Non-Financia I	% No MMR in 3 Months	% No Officer Report in 12 months	% of Clubs with balance 90+ days	Number of Zone Chairs Recorded	of	Officers Vacancies **
Ident 5827 - REP OF GEORGIA	14	0	14	0%	0	0	0	211	0	211	0	0	0 0.00%	225	15	50%	0	0	0%	100%	7%	0%	0	0	
	14	0	14	0%	0	0	0	211	0	211	0	0	0.00%	225	15	50%	0	0	0%	100%	7%	0%	0	0	



### District Health Assessment for Ident 5831 - REP OF KYRGYZSTAN - UND through July 2021

MERMATIONAL				Clubs							Meml	bership				Member	Strength		Cancella	tion	Re	orts	Finance	Le	eadership	)
Status/ District Number Name of Months in Status *	Active Clubs	Clubs in Status Quo		% Status Quo Clubs in Financial Suspensior	Clubs		Net	Current Members I In Active Clubs		Total	YTD Add	Net C YTD (inc Drop Activ	ludes ve and	YTD NetGrowth% (includes Active and Status Quo)	Count 12 Months Ago	Count	% of Clubs with less than 20 members	Cancelle Club	d Lost Due to	% of Clubs Cancelled for Non-Financia I	% No MMR in 3 Months	% No Officer Report in 12 months	% of Clubs with balance 90+ days	Number of Zone Chairs Recorded	of	District Officers Vacancies **
Ident 5831 - REP OF KYRGYZSTAN	1	0	1	0%	0	0	0	10	0	10	0	0	0	0.00%	10	10	100%	0	0	0%	100%	100%	0%	0	0	
	1	0	1	0%	0	0	0	10	0	10	0	0	0	0.00%	10	10	100%	0	0	0%	100%	100%	0%	0	0	



### District Health Assessment for Ident 5835 - ALBANIA - UND through July 2021

WIERNATIONAL				Clubs							Meml	bership			Member	Strength		Cancella	tion	Re	oorts	Finance	Le	eadership	
Status/ District Number Name of Months in Status *	Active Clubs	Clubs in Status Quo		% Status Quo Clubs in Financia Suspensior	Clubs	Cancelled Clubs	Net	Current Members I In Active I Clubs			YTD Add	YTD (included) Drop Active	wth NetGrowth	6 Count 12 Months Ago		% of Clubs with less than 20 members	Cancelle Club	ed Lost Due to	% of Clubs Cancelled for Non-Financia I	% No MMR in 3 Months	% No Officer Report in 12 months	% of Clubs with balance 90+ days	Number of Zone Chairs Recorded		District Officers acancies **
Ident 5835 - ALBANIA	4	0	4	l 0%	0	0	0	84	0	84	0	0	0 0.00%	65	21	0%	0	0	0%	75%	25%	50%	0	0	
	4	0	4	0%	0	0	0	84	0	84	0	0	0 0.00%	65	21	0%	0	0	0%	75%	25%	50%	0	0	



### District Health Assessment for Ident 5839 - BELARUS REP. - UND through July 2021

WIERNATIONAL P				Clubs							Meml	bership				Member	Strength		Cancellat	tion	Rej	oorts	Finance	Le	eadership	
Status/ District Number Name of Months in Status *	Active Clubs	Clubs in Status Quo		% Status Quo Clubs in Financia Suspensior	Clubs	Cancelled Clubs	Net	Current Members I In Active Clubs			YTD Add	YTD (inclu Drop Active	owth Net ides (in and Ac	YTD tGrowth% ncludes ctive and atus Quo)	Count 12 Months Ago		% of Clubs with less than 20 members	Cancelle Club	ed Lost Due to	% of Clubs Cancelled for Non-Financia I	% No MMR in 3 Months	% No Officer Report in 12 months	% of Clubs with balance 90+ days	Number of Zone Chairs Recorded	Number of ( Region V Chairs Recorded	Officers
ldent 5839 - BELARUS REP.	3	0	3	0%	0	0	0	43	0	43	0	0	0	0.00%	44	14	100%	0	0	0%	33%	0%	0%	0	0	
	3	0	3	0%	0	0	0	43	0	43	0	0	0	0.00%	44	14	100%	0	0	0%	33%	0%	0%	0	0	



#### District Health Assessment for Ident 5851 - REP OF SAN MARINO - UND through July 2021

WIERNATIONAL P				Clubs							Memb	ership			Member	Strength		Cancellat	tion	Rep	oorts	Finance	Le	eadership	)
Status/ District Number Name of Months in Status *	Active Clubs	Clubs in Status Quo		% Status Quo Clubs in Financia Suspensior	Clubs	Cancelled Clubs	Net	Current Members I In Active Clubs			YTD Add	YTD (include Drop Active a	YTD with NetGrowth% es (includes nd Active and uo) Status Quo)	Count 12 Months Ago		% of Clubs with less than 20 members	Cancelled Club	d Lost Due to	% of Clubs Cancelled for Non-Financia I	% No MMR in 3 Months	% No Officer Report in 12 months	% of Clubs with balance 90+ days	Number of Zone Chairs Recorded	of	Officers Vacancies **
Ident 5851 - REP OF SAN MARINO	1	0	1	0%	0	0	0	39	0	39	0	0	0 0.00%	42	39	0%	0	0	0%	0%	0%	0%	0	0	
	1	0	1	0%	0	0	0	39	0	39	0	0	0 0.00%	42	39	0%	0	0	0%	0%	0%	0%	0	0	



# District Health Assessment for Ident 5855 - CYPRUS - UND through July 2021

WIERNATIONAL P				Clubs							Memb	ership			Member	Strength		Cancella	tion	Rej	oorts	Finance	Le	eadership	
Status/ District Number Name of Months in Status *	Active Clubs	Clubs in Status Quo		% Status Quo Clubs in Financia Suspensior	Clubs		Net	Current Members I In Active Clubs		Current Total Members Count	YTD Add	YTD (included) Drop Active	wth NetGrowth	1% Count 12 5 Months d Ago		% of Clubs with less than 20 members	Cancelled Club	d Lost Due to	% of Clubs Cancelled for Non-Financia I	% No MMR in 3 Months	% No Officer Report in 12 months	% of Clubs with balance 90+ days	Number of Zone Chairs Recorded	of	District Officers Vacancies **
Ident 5855 - CYPRUS	16	0	16	0%	0	0	0	438	0	438	2	10	-8 -1.79%	374	27	19%	0	0	0%	0%	0%	0%	0	0	
	16	0	16	0%	0	0	0	438	0	438	2	10	-8 -1.79%	374	27	19%	0	0	0%	0%	0%	0%	0	0	



#### District Health Assessment for Ident 5863 - REP OF MOLDOVA - UND through July 2021

WERNATIONE				Clubs							Mem	bership				Member	Strength	_	Cancella	tion	Rej	oorts	Finance	Le	eadership	
Status/ District Number Name of Months in Status *	Active Clubs	Clubs in Status Quo		% Status Quo Clubs in Financia Suspension	Clubs I	Cancelled Clubs	Net	Current Members I In Active Clubs	Members	Total	YTD Add	NetG YTD (incl Drop Activ	ludes /e and /	YTD letGrowth% (includes Active and Status Quo)	Count 12 Months Ago		% of Clubs with less than 20 members	Averag Cancelle Club Age	ed Lost Due to	% of Clubs Cancelled for Non-Financia I	% No MMR in 3 Months	% No Officer Report in 12 months	% of Clubs with balance 90+ days	Number of Zone Chairs Recorded	Number D of O Region Vac Chairs Recorded	Officers
Ident 5863 - REP OF MOLDOVA	5	0	5	0%	1	0	1	87	0	87	28	14	14	19.18%	35	17	60%	0	0	0%	0%	0%	0%	0	0	
	5	0	5	0%	1	0	1	87	0	87	28	14	14	19.18%	35	17	60%	0	0	0%	0%	0%	0%	0	0	



#### District Health Assessment for Ident 5867 - PRIN OF MONACO - UND through July 2021

MIERNATIONAL				Clubs							Mem	bership				Member	Strength	1	Cancella	tion	Re	oorts	Finance	Le	eadership	
Status/ District Number Name of Months in Status *	Active Clubs	Clubs in Status Quo		% Status Quo Clubs in Financial Suspensior	Clubs	Cancelled Clubs	Net	Current Members In Active Clubs			YTD Add	Ne YTD (ir Drop Ac	ncludes tive and	YTD NetGrowth% (includes Active and Status Quo)	Count 12 Months Ago		% of Clubs with less than 20 members	Cancelle Club Age	ed Lost Due to	% of Clubs Cancelled for Non-Financia I	% No MMR in 3 Months	% No Officer Report in 12 months	% of Clubs with balance 90+ days	Number of Zone Chairs Recorded		District Officers acancies **
Ident 5867 - PRIN OF MONACO	1	0	1	0%	0	0	0	36	0	36	0	0	0	0.00%	37	36	0%	0	0	0%	0%	0%	100%	0	0	
	1	0	1	0%	0	0	0	36	0	36	0	0	0	0.00%	37	36	0%	0	0	0%	0%	0%	100%	0	0	



### District Health Assessment for Ident 5875 - GIBRALTAR - UND through July 2021

WIERNATIONAL P				Clubs							Meml	pership				Member	Strength		Cancella	tion	Rep	orts	Finance	Le	eadership	
Status/ District Number Name of Months in Status *	Active Clubs	Clubs in Status Quo		% Status Quo Clubs in Financia Suspensior	Clubs	Cancelled Clubs	Net	Current Members In Active Clubs			YTD Add	YTD (inclu Drop Active	rowth N udes e and	YTD letGrowth% (includes Active and Status Quo)	Count 12 Months Ago		% of Clubs with less than 20 members	Cancelle Club	ed Lost Due to	% of Clubs Cancelled for Non-Financia I	% No MMR in 3 Months	% No Officer Report in 12 months	% of Clubs with balance 90+ days	Number of Zone Chairs Recorded	of	District Officers Vacancies **
Ident 5875 - GIBRALTAR	1	0	1	0%	0	0	0	17	0	17	0	0	0	0.00%	18	17	100%	0	0	0%	0%	0%	0%	0	0	
	1	0	1	0%	0	0	0	17	0	17	0	0	0	0.00%	18	17	100%	0	0	0%	0%	0%	0%	0	0	



# District Health Assessment for Ident 5891 - REP OF LATVIA - UND through July 2021

WIERNATIONAL P				Clubs							Memb	pership			Member	Strength		Cancellat	tion	Rej	oorts	Finance	Le	eadership	
Status/ District Number Name of Months in Status *	Active Clubs	Clubs in Status Quo		% Status Quo Clubs in Financial Suspensior	Clubs	Cancelled Clubs	Net	Current Members I In Active Clubs			YTD Add	YTD (include: Drop Active an	•	Count 12 Months Ago		% of Clubs with less than 20 members	Cancelle Club	d Lost Due to	% of Clubs Cancelled for Non-Financia I	% No MMR in 3 Months	% No Officer Report in 12 months	% of Clubs with balance 90+ days	Number of Zone Chairs Recorded	of	District Officers Vacancies **
Ident 5891 - REP OF LATVIA	7	0	7	0%	0	0	0	73	0	73	0	0	0 0.00%	73	10	100%	0	0	0%	57%	14%	0%	0	0	
	7	0	7	0%	0	0	0	73	0	73	0	0	0 0.00%	73	10	100%	0	0	0%	57%	14%	0%	0	0	



### District Health Assessment for Ident 5911 - REPUBLIC OF KOSOVO - UND through July 2021

MERMATIONAL				Clubs							Meml	bership				Member	Strength		Cancella	tion	Re	orts	Finance	Le	eadership	
Status/ District Number Name of Months in Status *	Active Clubs	Clubs in Status Quo		% Status Quo Clubs in Financial Suspensior	Clubs	Cancelled Clubs	Net	Current Members I In Active Clubs			YTD Add	Ne YTD (ir Drop Ac	ncludes tive and	YTD NetGrowth% (includes Active and Status Quo)	Count 12 Months Ago		% of Clubs with less than 20 members	Cancelle Club	d Lost Due to	% of Clubs Cancelled for Non-Financia I	% No MMR in 3 Months	% No Officer Report in 12 months	% of Clubs with balance 90+ days	Number of Zone Chairs Recorded	of	District Officers Vacancies **
Ident 5911 - REPUBLIC OF KOSOVO	3	0	3	0%	0	0	0	56	0	56	1	0	1	1.82%	74	19	67%	0	0	0%	0%	0%	0%	0	0	
	3	0	3	0%	0	0	0	56	0	56	1	0	1	1.82%	74	19	67%	0	0	0%	0%	0%	0%	0	0	



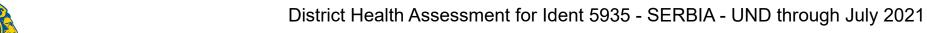
### District Health Assessment for Ident 5915 - ARMENIA - UND through July 2021

CAPTERNATIONIS .	Clubs						Membership									Strength		Cancella	tion	Reports		Finance	Leadership			
Status/ District Number Name of Months in Status *	Active Clubs	Clubs in Status Quo	i	% Status Quo Clubs in Financial Suspension	Clubs	Cancelled Clubs	Net	Current Members I In Active Clubs			YTD Add	YTD (inclu Drop Active	owth Ne ides ( and A	YTD etGrowth% includes active and actus Quo)	Count 12 Months Ago		% of Clubs with less than 20 members	Cancelle Club	ed Lost Due to	% of Clubs Cancelled for Non-Financia I	% No MMR in 3 Months	% No Officer Report in 12 months	% of Clubs with balance 90+ days	Number of Zone Chairs Recorded		District Officers acancies
Ident 5915 - ARMENIA	3	3	6	100%	0	0	0	33	22	55	0	0	0	0.00%	58	11	100%	0	0	0%	50%	0%	100%	0	0	
	3	3	6	100%	0	0	0	33	22	55	0	0	0	0.00%	58	18	100%	0	0	0%	50%	0%	100%	0	0	



### District Health Assessment for Ident 5931 - BULGARIA - UND through July 2021

WIERNATIONAL P	Clubs									Memb	ership			Member	Strength		Cancellat	tion	Reports		Finance	Leadership			
Status/ District Number Name of Months in Status *	Active Clubs	Clubs in Status Quo		% Status Quo Clubs in Financia Suspensior	Clubs	Cancelled Clubs	Net	Current Members I In Active I Clubs		Current Total Members Count	YTD Add	YTD (include Drop Active a	•	Count 12 Months Ago		% of Clubs with less than 20 members	Cancelled Club	Lost Due to	% of Clubs Cancelled for Non-Financia I	% No MMR in 3 Months	% No Officer Report in 12 months	% of Clubs with balance 90+ days	Number of Zone Chairs Recorded	of	District Officers Vacancies **
ldent 5931 - BULGARIA	12	0	12	0%	0	0	0	285	0	285	4	0	4 1.42%	229	24	25%	0	0	0%	17%	0%	8%	0	0	
	12	0	12	0%	0	0	0	285	0	285	4	0	4 1.42%	229	24	25%	0	0	0%	17%	0%	8%	0	0	



MIERNATIONAL.	Clubs								Meml	bership			Membe	r Strength	Cancellation			Reports		Finance	Leadership		)		
Status/ District Number Name of Months in Status *	Active Clubs	Clubs in Status Quo	Clubs	% Status Quo Clubs in Financial Suspension	Clubs	Cancelle Clubs	Net	Current Members In Active Clubs	Members	Current Total Members Count		YTD (include Drop Active a		Months Ago	Member Count	% of Clubs with less than 20 members	Cancelle Club	ed Lost Due to	% of Clubs Cancelled for Non-Financia I	% No MMR in 3 Months	% No Officer Report in 12 months	% of Clubs with balance 90+ days	Number of Zone Chairs Recorded	of Region Chairs	Officers Vacancies
ldent 5935 - SERBIA	4	1	5	100%	0	0	0	38	13	51	0	0	0 0.00%	54	10	100%	0	0	0%	60%	0%	20%	0	0	
	4	1	5	100%	0	0	0	38	13	51	0	0	0 0.00%	54	13	100%	0	0	0%	60%	0%	20%	0	0	

<sup>\* -</sup> District Status: P - Provisional, T - Transitional.

<sup>\*\* -</sup> District Officers Vacancies: DG - District Governor, 1st VDG - First Vice District Governor, 2nd VDG - Second Vice District Governor.